

Hiawatha


Hiawatha was a young Red Indian boy. He lived with his old grandmother, Nokomis, in a wigwam.

Nokomis taught Hiawatha about the wonders around them. She told him about the stars, the trees, the insects, the birds, the animals, and many other things.

Hiawatha grew up to love them all. He could talk to the birds and the animals, and they to him.

"Then the little Hiawatha
Learned of every bird its language,
Learned their names and all their secrets,
How they built their nests in Summer,
Where they hid themselves in Winter,
Talked with them whene'er he met them,
Called them 'Hiawatha's chickens.'







Reading is fun

- 1. Who was Hiawatha?
- 2. Who was Nokomis?
- 3. What did he learn about the birds?
- 4. What secrets did he learn about beasts?



Let's listen

1. Whisper a secret in your partner's ear. The partner will in turn whisper his secret in your ear.



Now talk about the secret aloud.



Chinese Whisper

2. Form a circle and whisper a secret into the ear of the person on your right. He in turn whispers into the ear of the person on the right. Pass the secret on till it goes around the circle. The last person will tell the secret aloud.

Is the secret the same as what the first child had whispered?





- 1. Do you think that -
 - (a) Hiawatha liked learning new languages?
 - (b) Hiawatha called the birds 'chickens' and the beasts 'brothers'? What do you think this shows?
 - (c) Do birds have secrets?
 - (d) Do you know the secret language of any animal? Tell the class about it.







squirrel	quarrel	queen	quick
quill	quilt	quiet	quality

Use words beginning with 'h' sound like -1. hat, house, hen, hide, horse, heart, hand etc.

Make a pair of words, one a 'describing word' and one a 'naming word'.

Happy Hiawatha, hungry hippopotamus, high horse, heavy hand.

- Have you seen 2.
- (a) a hippopotamus in a hat?



(b) a hen in a beehive?



(c) a helicopter with hair?



(d) a horse drink honey?



Make a story of the poem and share it with your friends. You can change Hiawatha's name and give the name of your classmate. Start the story which other children can continue.

You could begin like this -

Once upon a time there was a boy called ...



























This is a park where children talk to different animals and birds. Write four sentences about the picture. Use capital letters where required, complete sentences and punctuation.



Now colour the picture.







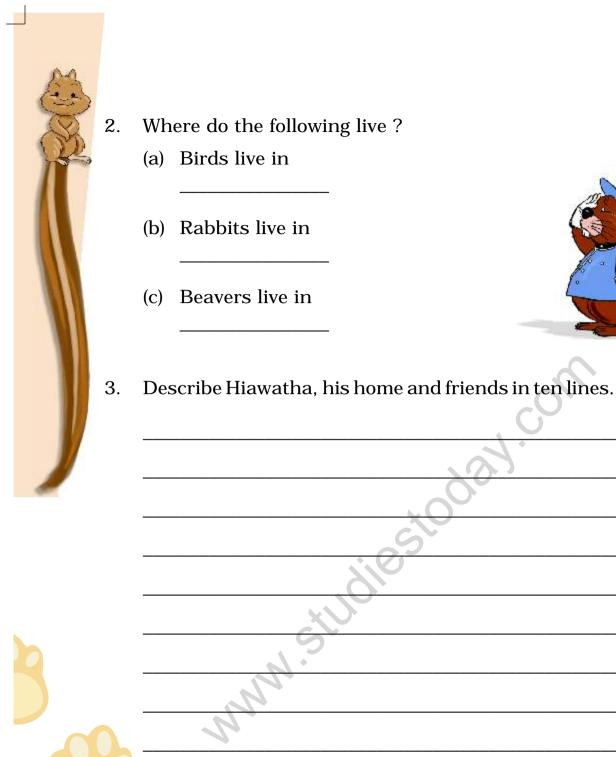






















5. Match 'A' with 'B' and write the complete sentences below

A	В
Whenever	I go, I have friends.
Whoever	I am hungry, I eat.
Wherever	comes first, wins.
	. 7.0

6. Complete the following stories by using an appropriate word from the box given below –

my, his, her, your

(A) Ram was a farmer. ____ wanted to sell _____ goats and sheep. So he went to the market. There _____ sold all ____ animals to a rich man and got a lot of money. When he was going back to _____ village, three thieves







stopped him. "Stop! Give us all _____ money." Ram was very clever. He said, "I'll give _____ money to the strongest of you." On hearing this, the thieves started fighting amongst themselves. Ram slipped away quietly.




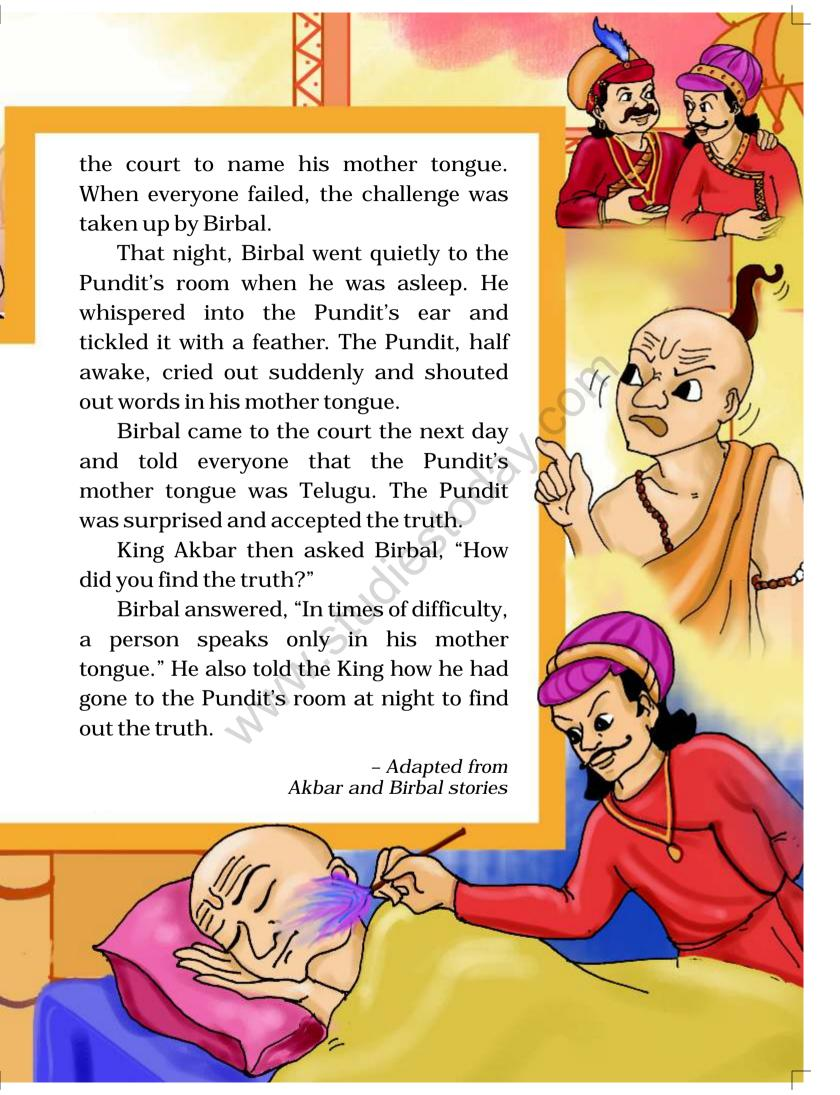
(B) Sitting on a tree a crow was enjoying a piece of bread. A hungry fox wanted to have that bread. _____ said very sweetly, "Dear brother, I've heard that _____ voice is very sweet. Please sing a song for me." The foolish crow opened _____ beak and the piece of bread fell down. The fox picked it up in _____ mouth and ran away.





	nks.	
(a)	The bird sits on a	
	(bow	, bough)
(b)	The squirrel has a long	
	(t	ail, tale)
(-)		
(c)	· · · · · · · · · · · · · · · · · · ·	CO
	(1	too, two)
(d)	This sum is	
	(righ	nt, write)
(a)	. 0.3	
(e)	I can the bird's song	
	(he	ar, here)
(f)	Do you a secret?	
	(no	o, know)
(cs)	N	
(g)	The King sits on the	
	(thrown,	throne)
(h)	He is our school	
	(principal, p	rinciple)
	vi i i i i i i i i i i i i i i i i i i	
	117	







Reading is fun

- 1. Who came to Akbar's court?
- 2. What did he claim to know?
- 3. How did he challenge everybody?



Let's talk

- 1. What is your mother tongue?
- 2. Tell the class a joke in your mother tongue.
- 3. Do you know any other language? Do you know a joke in English? Tell your friends.



Let's listen

1. Listen to your favourite advertisement on the radio or T.V. Repeat it with stress on the words. Act, draw and write the advertisement.







ask	bask	mask	task
scholar	school	scan	skim

We say – I learnt my lesson. (action word)
But A learn-ed pundit came to the court. (describing word)

We pronounce it as **learn-id** to rhyme with

created waited

1.	Tick (\checkmark) the words which end	l with the	sound id.	Say each
	word aloud		70.7	

accepted	answered	irritated	failed	
completed	challenged	cried	surprised	
find	licked	celebrated	fried	

Word building

1. Make a class dictionary with words from the story. Try to find suitable words for them in your mother tongue. Say these words aloud.

Then make sentences with those words in your class dictionary.



4. Look and fill in the columns. One has been done for you.

quiet	quietly	sad	
fluent		fierce	
angry		gentle	

5. Match the words in Column 'A' with words in Column 'B'.

A	В
king teacher doctor bus driver lawyer mother	children patients courtiers clients passengers students

6. Play this game with a friend. Pick up what you want from any basket.

Add a or an before it.

Now say the sentences below, using these things -





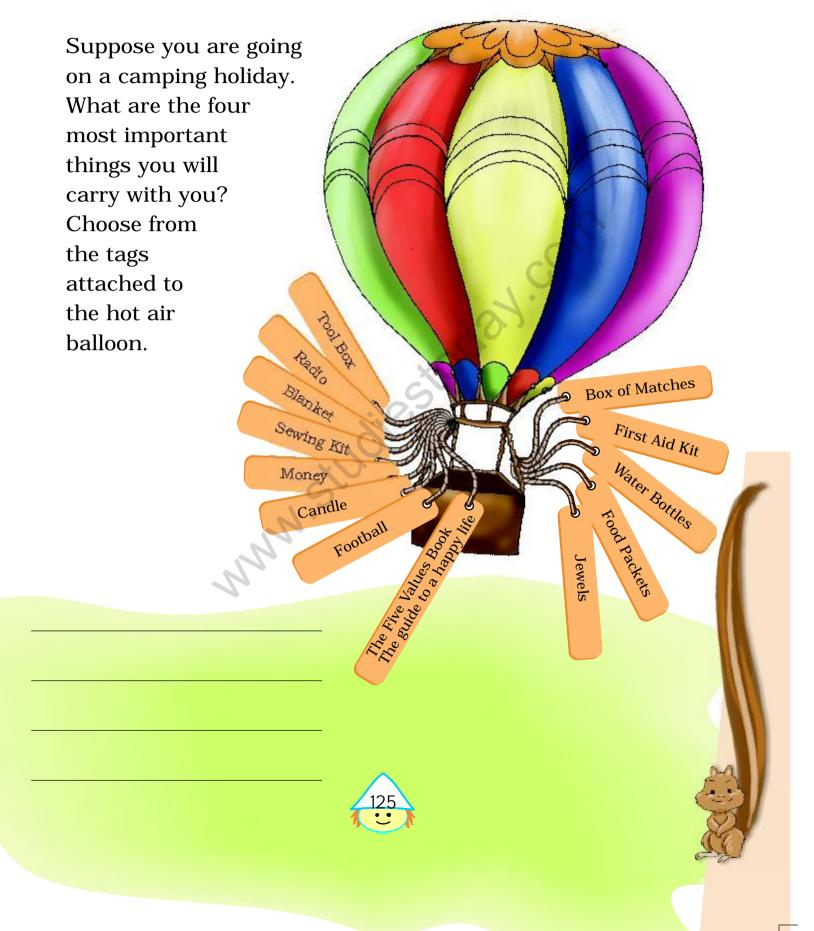
Neena	:	Can I have, please?
Rahul	:	Yes, here you are.
Jeevika	:	Can I have, too.
Nikhil	:	No, sorry. You can't have that.
Make m	ore	e sentences using words from the baskets.
		. 0
		10,



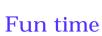
Let's share

- 1. How did Birbal find out about the Pundit's mother tongue?
- 2. Act this out with your friends and make it into a class play.

The Truth Balloon







Crossword fun

India is a country of many languages. Let's see if you know what the people of the states in this crossword puzzle speak. The clues are given below. The first letter of each answer has been filled in for you.

Across

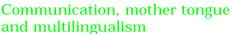
- 1. This language is spoken in Orissa
- 2. It is spoken in Karnataka
- 4. The people of Assam speak this language
- 7. This language is used in Andhra Pradesh
- 8. You can hear this spoken in Maharashtra

Down

- 3. The people of Kerala speak this language
- 5. This is our national language
- 6. The language of the Goan people
- 7. This is spoken in Tamil Nadu
- 9. It is widely spoken in Uttar Pradesh and elsewhere



THEMES





Unit 7

Poem : Hiawatha

Story: The Scholar's Mother Tongue

The teacher's effort in this Unit is to realise that as children develop the skill in using language, they acquire the ability to think objectively. Many factors in the home environment affect the way a child learns language.

- Help students use language to transmit and receive meaning.
- Develop in children, the ability to listen effectively to communicate with others.

Give a variety of inputs in English and use the mother tongue as a resource.

Materials can be designed to promote multilingual activities and teachers need to work out how more than one language can be used naturally. Teachers can introduce parallel texts in more than one language – these may be the same story in different Indian languages to involve similar language activities such as rhymes, sound games, etc.

Warm up

Create a class drama where some children can take up roles as mummy, papa, dada, dadi, nana, nani and the rest of the class can go and ask them for their favourite food/clothes/stories (this exchange in a warm up exercise will bring out the vibrancy of language).

Reading time

Reading is a transferable skill – improvement in reading in one language, results in reading improvement in general. Try to foster correct pronunciation and develop fluency in speech.

Sharing time: Share the story of Mowgli the boy who was brought up in the Indian jungles with the help of Baloo the bear, Bagheera the panther and how they have to fight the tiger Sherkhan and the animals in the jungle. If possible let them hear the song tay tay car pyh gsi rk pyk gspM<h i gu dj QN f[kyk gs(The Japanese animation of Jungle Book's original story by Rudyard Kipling was dubbed in Hindi for Doordarshan in the early 1990's).

Creative time: Ask children to talk to imaginary friends like the wind, water, trees, grass and ask them to write/draw what they felt.

Language corner: Class dictionary from Unit 1 to 6 should be checked and Unit 7 to be included.

Environment: An outdoor trip where the children are involved with creating a learning environment.